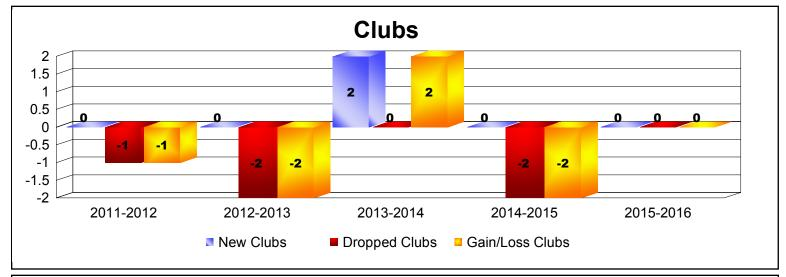
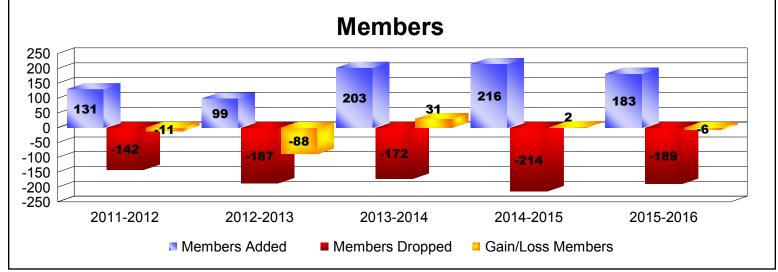
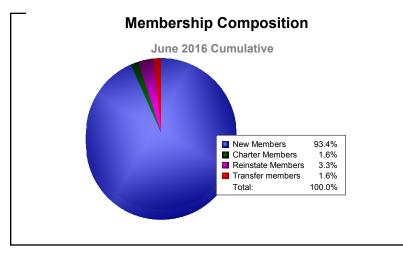
District 1 D

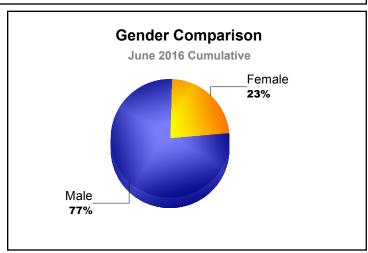
As of June 2016 Cumulative

Year	New Clubs	Dropped Clubs	Gain/ Loss Clubs	New Members	Charter Members	Reinstate Members	Transfer Members	Total Member Added	Total Members Dropped	Gain/ Loss Members
2011-2012	0	-1	-1	127	0	1	3	131	-142	-11
2012-2013	0	-2	-2	93	0	3	3	99	-187	-88
2013-2014	2	0	2	133	64	4	2	203	-172	31
2014-2015	0	-2	-2	189	12	8	7	216	-214	2
2015-2016	0	0	0	171	3	6	3	183	-189	-6
Average	0	-1	-1	143	16	4	4	166	-181	-14









MBR0065 Page 1 of 1 9/15/2016 10:40:48AM